

ISSN 2175-6813



V.29, p.204-210, 2021

SPAD INDEX AND LEAF PIGMENTS IN CAULIFLOWER IN DIFFERENT WATER CONDITIONS AND SILICON FERTILIZATION

Gustavo Soares Wenneck*¹ (b), Reni Saath¹ (b), Roberto Rezende¹ (b) & Lucas Henrique Maldonado da Silva¹ (b)

1 - State University of Maringá, Department of Agronomy, Maringá, Paraná, Brazil

Keywords:	ABSTRACT			
<i>Brassica oleracea</i> var. <i>botrytis</i> Carotenoids Chlorophyll Water management				
Palavras-chave:	ÍNDICE SPAD E PIGMENTOS FOLIARES EM COUVE-FLOR EM DIFERENTES			
Brassica oleracea var. botrytis	CONDIÇÕES HÍDRICAS E ADUBAÇÃO SILICATADA			
Carotenoides	RESUMO			
Clorofila Manejo hídrico	A mensuração dos pigmentos foliares, por métodos não destrutivos, pode ser influenciada pelas condições de manejo hídrico e pela utilização de nutrientes na couve-flor, não apresentando correlações adequadas com teores de clorofila. O estudo objetivou avaliar a correlação entre o índice SPAD e o conteúdo de pigmentos em folhas de couve-flor manejadas com diferentes condições hídricas e aplicações de silício (Si). O cultivo foi conduzido em ambiente protegido no município de Maringá-PR entre outubro de 2019 e março de 2020. Foi adotado delineamento de blocos casualizados, com tratamentos em esquema fatorial 3 x 4, sendo três níveis de reposição hídrica (40; 70 e 100% da evapotranspiração da cultura (ETc)) e quatro doses de Si (0; 50; 100 e 150 kg ha ⁻¹), com quatro repetições. Com plantas apresentando inflorescência desenvolvida, foi realizada a determinação do índice SPAD à campo e os teores de clorofila a, clorofila b e carotenoides em laboratório utilizando folhas do terço superior. Foi determinada a correlação da reposição hídrica e a adubação com Si sobre o índice SPAD. A proporção de carotenoides em relação considerando a adubação silicatada, a reposição hídrica, os pigmentos foliares e o índice SPAD. A adubação silicatada reduziu os teores de carotenoides, e apresentou relação com clorofila a (100% da ETc) e clorofila b (70% da ETc). A correlação do índice SPAD com pigmentos é variável com a condição hídrica da cultura, sendo em condição sem déficit hídrico relacionado com a clorofila a e em condição de reposição de 70% da ETc correlacionado com clorofila b.			

204

Received 01 May, 2020 • Accepted 27 Jun, 2021 • Published 06 Sep, 2021 Email (corresponding author)*: gustavowenneck@gmail.com

INTRODUCTION

The cultivation of cauliflower (*Brassica* oleracea var. botrytis) stands out among horticultural species, with a volume sold of greater than 80 thousand t year-1between 2016 and 2018, considering only the supply centers (RIBEIRO et al., 2019). Regarding growth conditions, it requires mild temperature and adequate water availability during its cycle (MAY et al. 2007).

In water deficit conditions, cauliflower may show a reduction in photosynthetic activity, morphological development, and yield (VIDIGAL *et al.*, 2018, HACHMANN *et al.*, 2019). Under such conditions, crops tend to change morphological characteristics by changing leaf insertion angle, reducing transpiration through the regulation of the stomatal opening, and modifying leaf pigment contents to adapt to conditions to allow maximum efficiency in the use of resources (FRANÇA *et al.*, 2017; MARQUES *et al.*, 2011; TAIZ *et al.*, 2017). Such responses to stress conditions (biotic or abiotic) can be mitigated by using beneficial elements such as silicon (BARRETO *et al.*, 2017; CURVELO *et al.* 2017; RODRIGUES *et al.*, 2016).

The content of leaf pigments is directly linked to the photosynthetic capacity of the plant, so the change in the content of these pigments may indicate that the plant is under stress conditions (SANTOS et al., 2011). The contents of leaf pigment are determined by extracting these pigments, using the destructive method. This method allows quantifying the levels of chlorophyll a, chlorophyll b, and carotenoids (LICHTENTHALER, 1987). Nondestructive methods can be used to estimate the characteristics of pigments in leaves, also allowing for adequate crop management. The SPAD (Soil Plant Analysis Development) is one of the main non-destructive methods that is used as a support tool for the definition of management strategies, quantifying pigments at wavelengths of 650 and 940 nm (COELHO et al., 2018; NOGUERIA et al., 2018; PÔRTO et al., 2011; VIDIGAL et al., 2018).

Although the SPAD index indirectly quantifies the content of leaf pigments and is used to assess the nutritional status of plants, changes in crop management may be not be detected through the method (NOGUERIA *et al.*, 2018; NASSER *et al.*, 2020). The correlation with chlorophyll contents can also be influenced by the species under analysis and by the environmental and management conditions (COELHO *et al.*, 2018; MAIA JUNIOR *et al.*, 2017; VIDIGAL *et al.*, 2021).

Studies involving the determination of the SPAD index in horticultural species, specifically in the cauliflower crop, are still limited, which impairs the determination of suitable ranges under growing conditions. Therefore, the objective of this study was to evaluate the correlation between the SPAD index and the pigment content in cauliflower leaves managed with different water conditions and silicon dose applications.

MATERIAL AND METHODS

The experiment was conducted in a greenhouse at the State University of Maringá (23°25'S, 51°57'W and 542 m above sea level), in the municipality of Maringá, Paraná State. Field conduction occurred from October 2019 and February 2020, with relative humidity ranging from 58 to 98% and temperature from 16 to 37°C inside the protected environment.

The experiment used the randomized block design, in a 3 x 4 factorial, with three water replacement conditions (40; 70 and 100% of crop evapotranspiration (ETc)) and four silicon doses (0; 50; 100 and 150 kg ha⁻¹) with four repetitions.

Cultivar Sharon was evaluated in this work, as it is adapted to mid-season periods (MAY *et al.* 2007). The crop was implanted using seedlings 30 days after sowing and conducted in beds (0.5×3 m). Water was recharged employing drip irrigation (5 L h⁻¹) considering the ETc, determined with constant water table lysimeters inside the protected environment.

The soil is classified as Dystroferric Red Nitosol (SANTOS et al., 2018), with a very clayey texture. Tillage was done using a motor cultivator and fertilized using 30 kg ha⁻¹ of N (urea), 250 kg ha⁻¹ of P₂O₅ (simple superphosphate), 100 kg ha⁻¹ of K₂O (potassium chloride), and 4 kg ha⁻¹ of B (boric acid), according to soil nutrient content and crop recommendations (PAULETTI and MOTTA, 2017). Silicon (Si) was applied using the product AgriSil® (98%SiO₂) in the form of wettable powder. The doses of Si (50, 100, and 150 kg ha⁻¹) were split (1/3 of the dose) into phases I (from transplanting until the plant had 7 to 10 leaves), II (7 to 10 leaves until the occurrence of inflorescence in the meristem) and III (from the presence of inflorescence to harvest), according to

the classification proposed by Allen *et al.* (1998). The doses were applied via fertigation.

In phase III (ALLEN et al., 1998) with the inflorescence developed, the SPAD index was determined in the upper-third leaves, using the SPAD-502 Plus® (Minota) equipment with readings taken between 8 and 9 a.m. In the leaves where the SPAD index was determined, segments were collected to determine the pigment content (chlorophyll and carotenoids). For extraction of leaf pigments (chlorophyll a, chlorophyll b, and carotenoids), 150 mg of fresh mass were kept in the absence of light and at low temperature, in pure acetone to remove the pigments. The determination of leaf pigments was performed using a double beam UV-VIS spectrophotometer (model AJX-6100PC), using quartz cuvettes (3.5 mL), with readings at 661.4; 644.8 and 470 nm, employing pure acetone as blank, according to the methodology described by Lichtenthaler (1987).

Data on the SPAD index under the conditions of fluid replacement and Si doses are presented by Wenneck *et al.* (2021), and the water replacement conditions were compared by means of the test of the means and the application of Si with polynomial regression using univariate mathematical equations.

For data analysis of this study, the SPAD index was analyzed using a multivariate polynomial regression approach, with an equation considering the two analyzed factors (water replacement and Si dose) and correlated with the contents of chlorophyll a, chlorophyll b, total chlorophyll (a +b), carotenoids (carotene + xanthophylls) and sum of pigments (chlorophyll + carotenoids). Regarding multivariate polynomial regression analysis and determination of the R² coefficient of the model, the Surfer 10 software was used. Determination of the Pearson linear correlation was done using Excel® software.

RESULTS AND DISCUSSION

Considering a significant effect (p<0.05) on the interaction between the level of water recharge and silicon application, the mathematical equation (Equation 1) was estimated, which presents the multiple coefficients of determination (R^2) equal to 0.84, allowing the estimation of the impact of conditions on the SPAD index in leaves of the upper third of cauliflower grown in a greenhouse. Graphical analysis can be performed as shown in Figure 1.

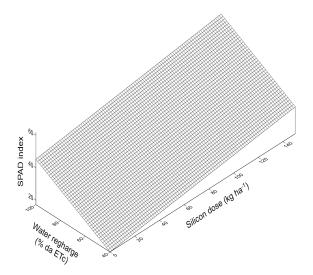
$$SPAD = -1.46575 + (0.466792 * ETc) + (0.110627 * Si)$$
(1)

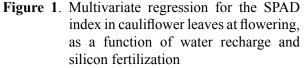
In which,

SPAD = SPAD index (dimensionless);

ETc (%) = water regharge according to the crop evapotranspirtation;

Si = Applied silicon dose (kg ha⁻¹).





The imposition of water deficit, according to Wenneck *et al.* (2021), has a significant effect on the SPAD index, and Si application may attenuate the stress effects. Works involving Si application found positive effects related to the element on nutrient absorption, photosynthetic efficiency, protection against pathogen and insect attacks, toxicity attenuation, and commercial quality of cauliflower inflorescence in the post-harvest stage (MENEGALE *et al.*, 2015; SOUZA *et al.*, 2015, BARRETO *et al.*, 2017; CURVELO *et al.*, 2017).

Regarding plant development, the imposition of water restriction may have direct effects on the mass accumulation by the plant and on the SPAD index measured in the leaves throughout cultivation, as observed by Coelho *et al.* (2018) in oat crops. However, considering the species and the analyzed factor, differences in the SPAD index may not present significant changes, being mainly associated with the nitrogen content in the leaf (ARAGÃO *et al.*, 2020; NASSER *et al.*, 2020; VIDIGAL *et al.*, 2021).

For the experimental conditions, the mathematical model allowed us to predict that the increment in the amount of Si raises the values of the SPAD index in the different water conditions of the crop. Considering that the technique of determining the SPAD index is mostly used to indirectly measure the content and response of the plant to N, the results obtained also reflect the nutritional status of the plant (NOGUERIA *et al.*, 2018; VIDIGAL *et al.*, 2018).

The determination of the SPAD index can also be correlated with the total chlorophyll content in studies with water regimes (MAIA JUNIOR *et al.*, 2017). Thus, based on the quantification of the evaluated leaf pigment contents and the correlation analysis with global data, it was observed that the carotenoids had a higher correlation with the SPAD index (-0.56), in which the negative value represents an inverse behavior between the variables. For chlorophyll a, chlorophyll b, and for the sum of leaf pigments, a low correlation was observed with the SPAD index (Table 1).

Considering the expression of the correlation results (Table 1), it was observed that the total chlorophyll (a+b) was largely related to the sum of pigments (0.99), while a negative correlation was obtained between carotenoids and chlorophylls. The correlation between the SPAD index with the leaf pigments allows indirect prediction of leaf components, as obtained in sunflower, where the total chlorophyll can be calculated considering the SPAD index (MAIA JÚNIOR *et al.*, 2017). In horticultural species such as tomatoes, the correlation between indirect measures, determined by non-destructive methods such as SPAD, and levels directly determined by destructive methods such as quantification by extraction, was significant and positive (NOGUEIRA *et al.*, 2018).

The percentage of carotenoids was higher at recharge levels of 40 and 70% of ETc without Si application (Figure 2), due to pigment synthesis in response to water deficit (SILVA *et al.*, 2016; TAIZ *et al.*, 2017). The application of 50 kg ha⁻¹ of Si resulted in a significant decrease in the replacement of 40% of ETc, from 33.8 to 15.6%, while for 70% of ETc, a decrease from 22.3 to 15.6% was observed.

	Chlorophyll a	Chlorophyll b	Total chlorophyll	Carotenoid	Sum of the pigments	SPAD
Chlorophyll a	1.00	-	-	-	-	-
Chlorophyll b	0.45	1.00	-	-	-	-
Total chlorophyll	0.85	0.85	1.00	-	-	-
Carotenoids	-0.19	-0.62	-0.48	1.00	-	-
Sum of the pigments	0.87	0.81	0.99	-0.34	1.00	-
SPAD	0.16	0.12	0.18	-0.56	0.10	1.00

Table 1. Correlation between leaf pigments and SPAD index

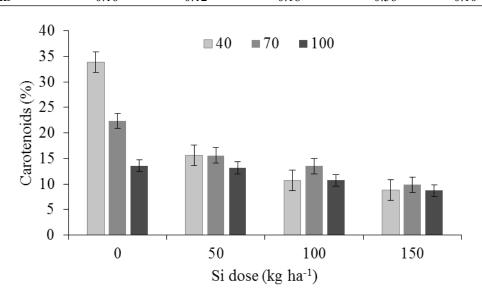


Figure 2. Carotenoid proportion (%) in total pigments in cauliflower leaves at flowering as a function of silicon application (kg ha⁻¹)

The tendency to reduce the content of carotenoids was maintained for all recharge levels according to the addition of silicon fertilization, indicating a mitigating effect of Si on water deficit (Figure 2).

In the condition without water deficit (100% of ETc) there was a high positive correlation with chlorophyll a, and negative with carotenoids. In the condition of moderate water deficit (70% of ETc), a high correlation with chlorophyll b was observed. In the condition of severe water deficit (40% of ETc), it was reported a high correlation with carotenoids, being negative (-0.99), as shown in Table 2.

In a study carried out using rice, it was determined that the application of Si raised the levels of chlorophyll a and chlorophyll b, with an impact on the productive components (ÁVILA *et al.*, 2010). In tomatoes, silicon fertilization (K_2SiO_3) incremented the levels of chlorophyll a (RODRIGUES *et al.*, 2016). Silicate fertilization correlated at different levels according to the water conditions (Table 2).

Considering the dynamics in leaf pigment contents associated with the environmental and management conditions of the crop of interest (MARQUES *et al.*, 2011; FRANÇA *et al.*, 2017; MOURA NETO *et al.*, 2021), and the differences in the proportion of carotenoids (Figure 2), it was proposed to analyze the correlation of the SPAD index with the pigments, in each condition of water recharge (Table 3).

In water deficit conditions, increments were observed in the levels of chlorophyll b in order to improve photosynthetic efficiency (FRANÇA *et al.*, 2017). In the condition of mild water deficit (70% of ETc), the SPAD index was particularly correlated to chlorophyll b contents (Table 3).

The contents of chlorophyll b and total chlorophyll are mostly influenced by environmental conditions, while chlorophyll a is associated with crop management (MOURA NETO *et al.*, 2021). In the condition of cultivation without water deficit, the correlation was higher with total chlorophyll (Table 3), showing that the determination of the SPAD index indirectly allows the estimation of chlorophyll levels in cauliflower.

In conditions of severe water deficit (40% of ETc) no correlations greater than 0.3 were observed. Possibly, the high-stress condition caused photo-oxidation damage, impairing pigment dynamics, photosynthetic efficiency, and plant growth (MARQUES *et al.*, 2011; TAIZ *et al.*, 2017). In this context, the determination of the SPAD index does not present practical efficiency, considering the water management as a limiting factor for plant growth.

Further studies addressing this topic should be considered, especially with the use of other cultivars, planting times, and production locations. Thus, being able to consolidate more extensively the SPAD index as a tool to estimate levels of leaf pigments in cauliflower.

Water recharge (%ETc)	Chlorophyll a	Chlorophyll b	Chlorophyll a+b	Carotenoids	Sum of the pigments	SPAD
100	0.99	0.85	0.96	-0.99	0.95	-0.05
70	-0.46	0.99	0.59	-0.88	0.08	0.94
40	0.80	0.58	0.93	-0.99	0.91	0.97

Table 2. Correlation between silicon fertilization and leaf pigment contents and SPAD index

Table 3. Correlation between SPAD index and leaf pigments at different water-deficit levels in cauliflower.

Water recharge (% ETc)	Chlorophyll a	Chlorophyll b	Chlorophyll a+b	Carotenoid	Sum of the pigments
100	0.69	0.57	0.84	-0.95	0.84
70	-0.74	0.89	0.29	-0.98	-0.27
40	-0.10	0.29	0.10	0.19	0.12

CONCLUSIONS

- The SPAD index determined in cauliflower leaves can be represented by a multivariate mathematical equation, considering the silicon doses and water replacement levels.
- Silicon fertilization reduced the proportion of carotenoids in leaves.
- Silicon fertilization in the condition without water deficit (100% of ETc) showed a correlation with chlorophyll a; with a recharge of 70% of ETc, correlation with chlorophyll b, and with recharge of 40% of ETc, a negative correlation with carotenoids.
- The determination of the SPAD index is negatively correlated with the content of carotenoids in conditions of water recharge of 70 and 100% of ETc.

AUTHORSHIP CONTRIBUTION STATEMENT

WENNECK, G.S.: Conceptualization, Data curation, Investigation, Writing – original draft, Writing – review & editing; SAATH, R.: Conceptualization, Resources, Supervision; REZENDE, R.: Conceptualization, Resources, Supervision; SILVA, L.H.M.: Data curation, Writing – original draft, Writing – review & editing.

DECLARATION OF INTERESTS

The authors declare that they have no known competing financial interests or personal relationships that could have appeared to influence the work reported in this paper.

ACKNOWLEDGEMENTS

This work was carried out with the support of the Coordenação de Aperfeiçoamento de Pessoal de Nível Superior - Brazil (CAPES) -Financing Code 001 and the Conselho Nacional de Desenvolvimento Científico e Tecnológico (CNPq). ALLEN, R. G.; PEREIRA, L. S.; RAES, D.; SMITH, M. Crop evapotranspiration guidelines for computing crop water requirements. Rome: FAO, 1998.

ARAGÃO, M. M.; OLIVEIRA, G. R. C.; NEVES, J. L.; ANJOS, D. N. Resposta da cultura da alface em função de diferentes saturações por bases. **PesquisAgro**, Confresa, v.3, n.1, p.94-101, 2020.

ÁVILLA, F. W.; BALIZA, D. P.; FAQUIN, V.; ARAÚJO, J. L.; RAMOS, S. J. Interação entre silício e nitrogênio em arroz cultivado sob solução nutritiva. **Revista Ciência Agronômica**, Fortaleza, v. 41, n. 2, p. 184-190, 2010.

BARRETO, R. F.; SCHIAVON JÚNIOR, A. A.; MAGGIO, M. A.; PRADO, R. D. Silicon alleviates ammonium toxicity in cauliflower and in broccoli. **Scientia Horticulturae**, v.225, p.743-750, 2017.

FRANÇA, P. H. T.; SILVA, E. C. A.; SILVA, T. C.; BRASIL, N. A.; NOGUEIRA, R. J. M. C. Análise fisiológica em mudas de guanandi (*Calophyllum brasiliense* Cambess) submetidas ao déficit hídrico. **Agropecuária Científica no Semiárido**, Patos, v.13, n.4, p.264-269, 2017.

HACHMANN, T. L.; REZENDE, R.; PINTRO, P. T. M.; SAATH, R.; ANJO, F. A.; MENEZES, C. S. L. Yield, antioxidant activity and shelflife of cauliflower inflorescences under drought stress and foliar spraying of selenium. **Ciência e Agrotecnologia**, Lavras, v. 43, e017819, 2019.

MAIA JÚNIOR, S. O.; ANDRADE, J. R.; FERREIRA, R. S.; ARAÚJO, D. L.; GUERRA, H. O. C.; SILVA, F. G. Teores de pigmentos, fluorescência da clorofila a e índice SPAD em cultivares de girassol sob regimes hídricos. **Revista Agrarian**, Dourados, v.10, n.36, p.105-112, 2017.

MARQUES, R. P.; FREIRE, C. S.; NASCIMENTO, H. H. C.; NOGUEIRA, R. J. M. C. Relações hídricas e produção de pigmentos fotossintéticos em mudas de *Eugenia uniflora* L. sob condições de salinidade. **Revista Brasileira de Geografia Física**, v. 4, n. 3, p. 497-509, 2011. MOURA NETO, A.; MOURA, B. S.; SILVA, L. L. S.; PORTELA, W. N.; LIMA, E. A.; GONÇALVES JUNIOR, A. S.; RODRIGUES, L. S.; ROCHA, J. G. J. H. Teores de clorofila da rúcula em função de diferentes ambientes e doses de esterco caprino. **Brazilian Journal of Development**, Curitiba, v.7, n.1, p.6502-6512, 2021.

NASSER, M. D.; CARDOSO, A. I. I.; VIEITES, R. L.; NASSER, F. A. C. M.; FURLANETO, K. A.; RAMOS, J. A.; CAETANO, P. K.; SANTOS, J. A. Effects of organic compost, gypsum, and topdress sulfur rates on bioactive compounds and physicochemical characteristics of collard greens. **Scientia Plena**, v.16, n.9, e090201, 2020.

NOGUEIRA, B. B.; IGLESIAS, L.; MESQUITA, J. V.; NAKATANI, M. C.; PUTTI, F. F. Índice SPAD em plantas de tomateiro cultivado em fibra de coco e submetido a pulsos de fertirrigação. **Brazilian Journal of Biosystems Engineering**, v. 12, n.1, p.1-6, 2018.

MAIA JÚNIOR, S. O.; ANDRADE, J. R.; FERREIRA, R. S.; ARAÚJO, D. L.; GUERRA, H. O. C.; SILVA, F. G. Teores de pigmentos, fluorescência da clorofila a e índice SPAD em cultivares de girassol sob regimes hídricos. **Revista Agrarian**, Dourados, v.10, n.36, p.105-112, 2017.

PÔRTO, M. L; PUIATTI, M.; FONTES, P. C. R.; CECON, P. R.; ALVES, J. C.; ARRUDA, J. A. Índice SPAD para o diagnóstico do estado de nitrogênio na cultura da abobrinha. **Horticultura Brasileira**, Brasília, v.29, n.3, p. 311-315, 2011.

RIBEIRO, C.; MORAIS, L. C. C.; MENDES, A. R.; MARCOMINI, L. R. S.; GONÇALVES, I. C. **Pequenos mercados, grandes valores!** In: Hortifruti Brasil. Centro de Estudos Avançados em Economia (CEPEA) Ano 17, n.188, 2019.

RODRIGUES, C. R.; RODRIGUES, T. M.; LUZ, J. M. Q.; SOUSA, V. B. F.; SOUSA, J. B.; NUNES, A. C. P.; TRINDADE, P. R. Clorofila a e b de tomateiro tratado com silicato de potássio e fungicida. **Global Science and technology**, v.9, n.2, p.54-64, 2016. LICHTENTHALER, H. K. Chlorophylls and carotenoids: pigments of photosynthetic biomembranes. **Methods in Enzymology**, v.148, p.350-382, 1987.

SANTOS, E. R.; BORGES, P. R. S.; SIEBENEICHLER, S. C.; CERQUEIRA, A. P.; PEREIRA, P. R. Crescimento e teores de pigmentos foliares em feijão-caupi cultivado sob dois ambientes de luminosidade. **Revista Caatinga**, Mossoró, v.24, n.4, p.14-19, 2011.

SANTOS, H. G.; JACOMINE, P. K. T.; ANJOS, L. H. C.; OLIVEIRA, V. Á.; LUMBRERAS, J. F.; COELHO, M. R.; ALMEIDA, J. A.; ARAÚJO FILHO, J. C.; OLIVEIRA, J. B.; CUNHA, T. J. F. **Sistema Brasileiro de Classificação de Solos**. 5. ed. Brasília: EMBRAPA, 2018.

SILVA, A. R. A.; BEZERRA, F. M. L.; LACERDA, C. F.; SOUSA, C. H. C.; CHAGAS, K. L. Pigmentos fotossintéticos e potencial hídrico foliar em plantas jovens de coqueiro sob estresses hídrico e salino. **Revista Agro@mbiente On-line**, Boa Vista, v. 10, n. 4, p. 317-325, 2016.

TAIZ, L.; ZEIGER, E.; MÖLLER, I. M.; MURPHY, A. Estresse abiótico. In: Fisiologia e desenvolvimento Vegetal. 6^a ed., Porto Alegre: Artmed, 2017.

VIDIGAL, S. M.; LOPES, I. P. C.; PUIATTI, M.; RIBEIRO, M. R. F.; SEDIYAMA, M. A. N. SPAD index in the diagnosis of nitrogen status in cauliflower as a function of nitrogen fertilization. **Científica**, Jaboticabal, v.46, n.3, p.307-314, 2018.

VIDIGAL, S. M.; PUIATTI, M.; LOPES, I. P. C.; SEDIYAMA, M. A. N. Nitrogen content, SPAD index and production of single head broccoli. **Horticultura Brasileira**, Brasília, v.39, n.1, p.52-57, 2021.

WENNECK, G. S.; SAATH, R.; REZENDE, R.; ANDREAN, A. F. B. A.; SANTI, D. C. . Resposta agronômica de couve-flor à adição de silício ao solo sob estresse hídrico. **Pesquisa Agropecuária Tropical**, Goiânia, v. 51, e66908, 2021.